
Dusk to Dawn Light


OB-DTD-80w | 150w



• IP67

- SOSEN driver, input voltage AC85-277V
- Twist-lock photocell allows for dusk to dawn operation
- Replace MHL:400W
- Beam angle is 150°

CONSTRUCTION FEATURES



- CERoHS SAA VEET IK10 DLC PSE certifications

Key Features

High CRI

- •130LM/W
- •5 Year standard warranty,10 Year optional
- •Rugged housing is powder-coat finished to last longer,

Wind Resistance



Product Certification

Certified under CE, RoHS and PSE regulations

Housing

Durable, die-cast aluminum housing

Light heatsink Ultra slim heat sink design makes the lamp

Gray polyester powder coat finish Twist-lock photocell included.



- 2. Space reserved for 5/7 pin receptacle and photo-
- 3. Connector which fits with arm in different sizes
- 4. Main bracket which supports different ways of
- 5. Optical grade polycarbonate cover
- 6. Access panel cover
- 7. Top level performance driver 1-10V dimmable
- 8. Surge protection device

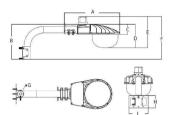


DTD light

OB-DTD 80_W | 150_W



Technical Specifications



WATTAGE	NET Weight Gross Weigh	
80W	4KG	4.5 KG
150W	4.8 KG	5.9 KG

	A B	
Power(±5%)	80W	150W
Lumen/W(±5%)	130Lm/W	130Lm/W
Lamp Flux(%)	10400Lm	19500Lm
LED Chips	SMD 3030	SMD 3030
Size:	512×90mm	512×90mm
Weight:	4KG	5.5KG
CCT	3000K/4000H	C/5000K/6000K
CRI	80Ra	
Driver	Own Brand	SOSEN
Dimmable	0-10V(Optiona	l) 0-10V(Optional)
Input Voltage	AC 100-277V	/347V/480V
DC Voltage	DC 36-48V	
Harmonic Distortion	≤15%	
Power Factor/Efficiency	>0.95/>92%	
Light Distribution	Symetrical	
Beam Angle	150°	
IP Grade/IK Grade	IK10	
Life-span	100,000Hour	s
Working Temperature	"-20 ~ 55°F(-	-20~65°C)
Storage Temperature	"-40 ~ 149°F	(-20~55°C)
Material	Diecast Alu.	
Installation	Suspension/	Hanging rod

Rugged housing is powder-coat finished to last longer Acrylic prismatic refractor with white polycarbonate reflector with stands the test of time. LENS ASSEMBLY: UV-Stabilized acrylic prismatic refractor White polycarbonate reflector Mounts directly or with mounting arm(included) Mounts to pole diameter 2.4"

3600

4500

AVERAGE BEAM ANGLE(50%):143.3 DEG

Green Features





Widely used in garages, yard, dock, back

yard,barns,farms,alleyways,roadway,parking lots, sidewalk,porch,building wall and commercial usage as over night security,area and perimeter lighting.

 Compact Robust enough to withstand the environmentsand

Applications

•A sturdy Dusk to Dawn Lamp with photocell option is maintenance free solution to outoor area lighting needs in residential or commercial applications.

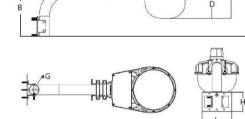
The brightness in different time schedule

set by remote.

packingpunchawith anoutstanding

directional Modules In Module Rotation 120°





UNIT:cd

72.9,70.8 -C90/270 lc:4385

72.4,70.5

-C0/180 lc:4384

А	В	
512mm/2.02"	320mm/1.26	
С	D	
90mm/0.35"	215mm/0.85	
Е	F	
286mm/1.13"	392mm/1.54"	
G	Н	
60mm/0.24"	120mm/0.47	
1		
185mm/0.73"		

Mounting arm included

Twist-lock photocell included Direct mounting hardware included





Contact us NOW!

Tel: +86-755-8324 3047 Fax: +86-755-8324 3048













Tel: +86-755-8324 3047 Fax: +86-755-8324 3048





